OpenSees & DesignSafe: **OpenSeesEXPRESS**

November 2018

Maria Giovanna Durante, Ph.D. Postdoctoral Research Fellow University of Texas at Austin mgdurante@utexas.edu










OpenSees applications on DesignSafe







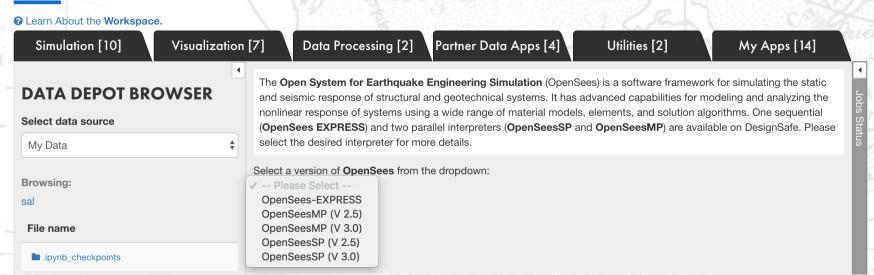




TACC RICE Florida Tech

OpenSees applications on DesignSafe

WORKSPACE











TACC RICE Florida Tech

OpenSees applications on DesignSafe

WORKSPACE

2 Learn About the Workspace. Visualization [7] Data Processing [2] Partner Data Apps [4] Utilities [2] My Apps [14] Simulation [10] The Open System for Earthquake Engineering Simulation (OpenSees) is a software framework for simulating the static **DATA DEPOT BROWSER** and seismic response of structural and geotechnical systems. It has advanced capabilities for modeling and analyzing the nonlinear response of systems using a wide range of material models, elements, and solution algorithms. One sequential Select data source (OpenSees EXPRESS) and two parallel interpreters (OpenSeesSP and OpenSeesMP) are available on DesignSafe. Please select the desired interpreter for more details. My Data Select a version of **OpenSees** from the dropdown: **Browsing:** OpenSees-EXPRESS \$ RUN OPENSEES-EXPRESS ver 2 5 0 6248 File name OpenSees-Express provides users with a sequential OpenSees interpreter (version 2.5). It is ideal to run small sequential ipynb checkpoints scripts on DesignSafe resources freeing up your own machine. .Trash OpenSees-EXPRESS Documentation ■ All Data Processed Inputs applications **Input Directory** Click to select input data apps Select The directory containing your OpenSees input files as well as your OpenSees TCL script. You can drag the link for the apps_test directory from the Data Browser on the left, or click the 'Select Input' button and then select the directory. To try out sample data copy and paste 'agave://designsafe.storage.default/mock/examples/opensees/FreefieldAnalysisEffective' above. archive TCL Script empty sal The filename only of the OpenSees TCL script to execute. This file should reside in the Input Directory specified. To try this

The University of Texas at Austin

run iaa reeu

Why OpenSeesEXPRESS?

OpenSees-Express is a <u>sequential</u> interpreter.

OpenSees-EXPRESS



Pros:

- It runs on Virtual Machine freeing up your own machine;
- No queue.

Cons:

Not ideal for very large models.



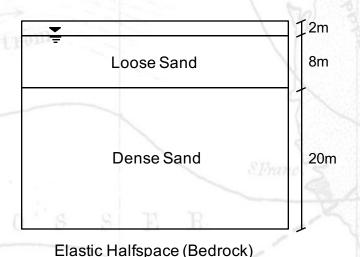






Effective Site Response Analysis

(http://opensees.berkeley.edu/wiki/index.php/Effective Stress Site Response Analysis of a Layere d Soil Column)



Problem: effective stress site response analysis of a layered deposit of cohesionless soil underlain by an elastic half-space.

Model: A single column of soil is modeled in 2D (with periodic boundary conditions to emulate a 1D analysis) and is subject to an earthquake excitation. Nine node quadrilateral elements with both displacement and pore pressure degrees of freedom enable the model to track changes in pore pressure and effective stress during the earthquake excitation. A Lysmer-Kuhlemeyer (1969) dashpot is utilized to account for the finite rigidity of the underlying elastic medium.

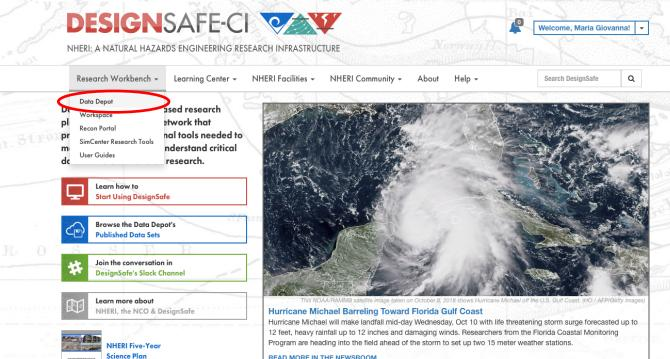








Upload files in My Data



READ MORE IN THE NEWSROOM

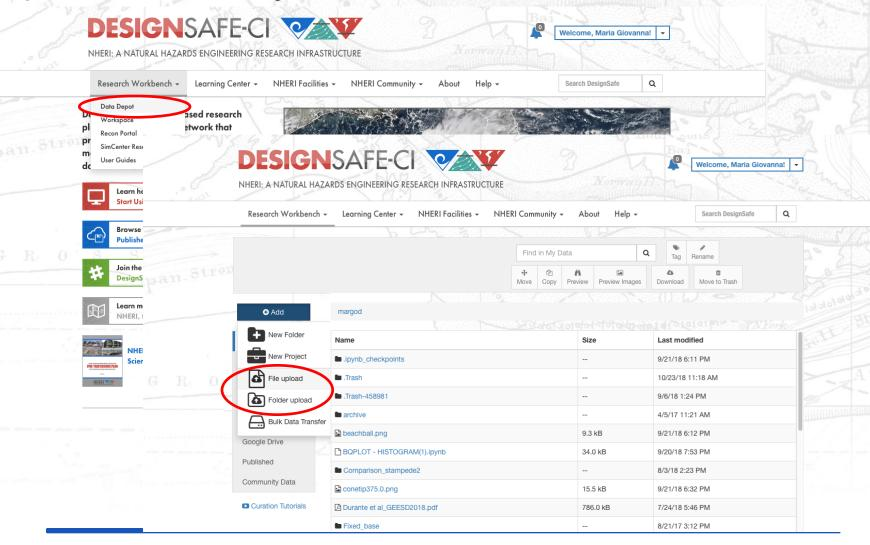








Upload files in My Data

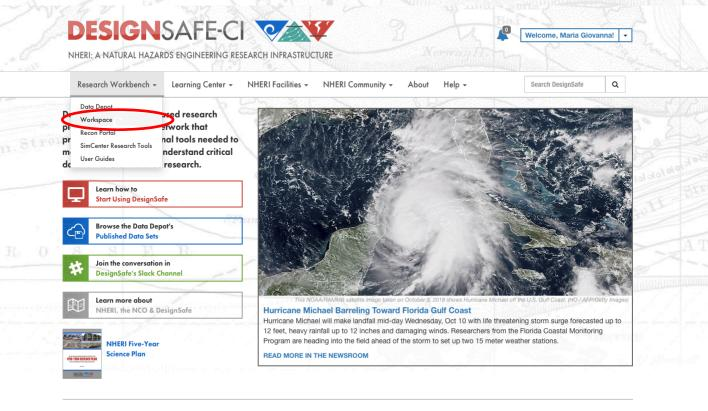

























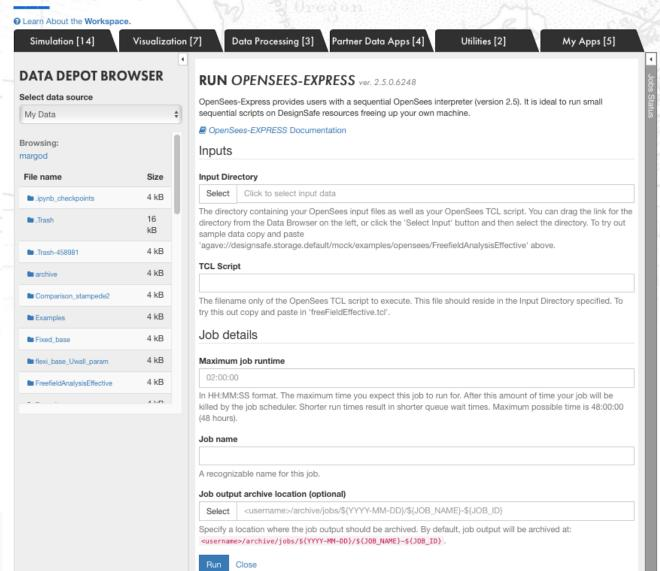




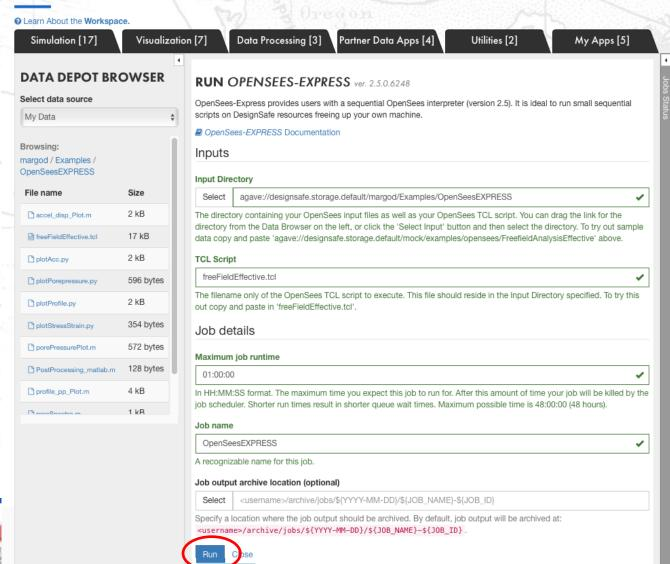


TACC RICE Florida Tech

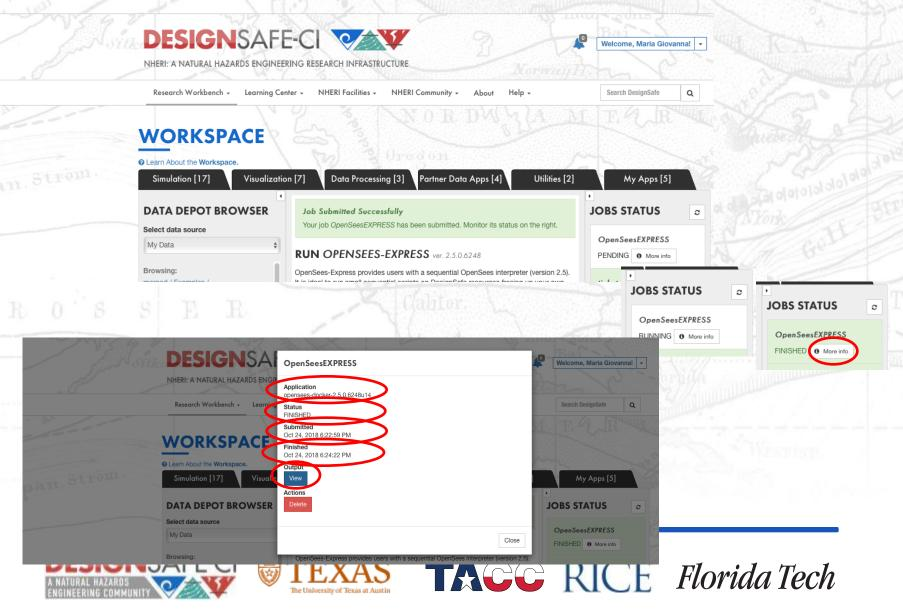
WORKSPACE



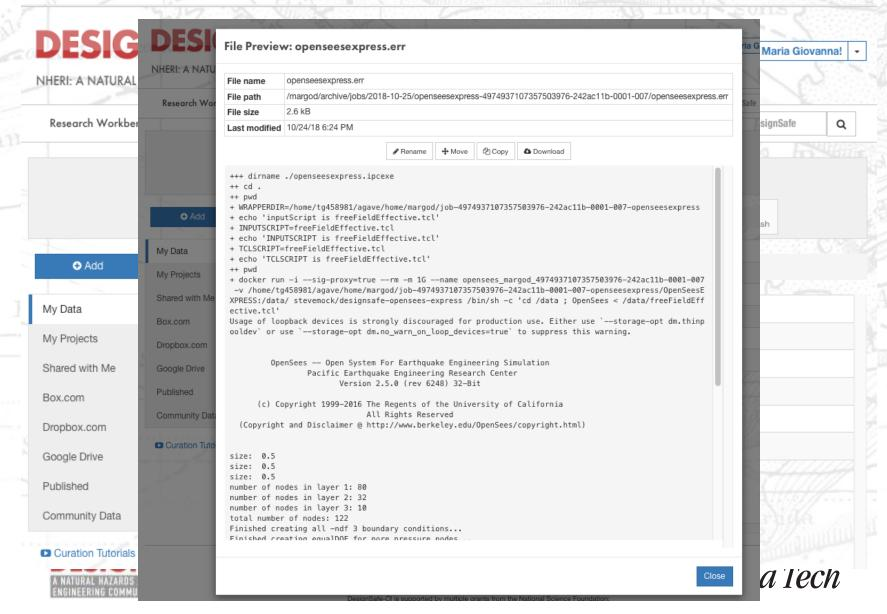
WORKSPACE



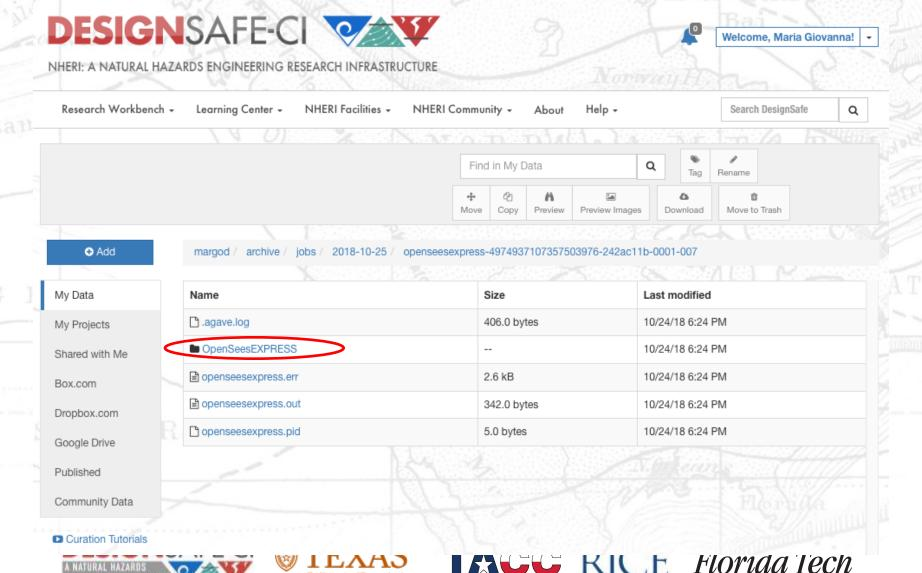
OpenSeesEXPRESS analysis: Check job status



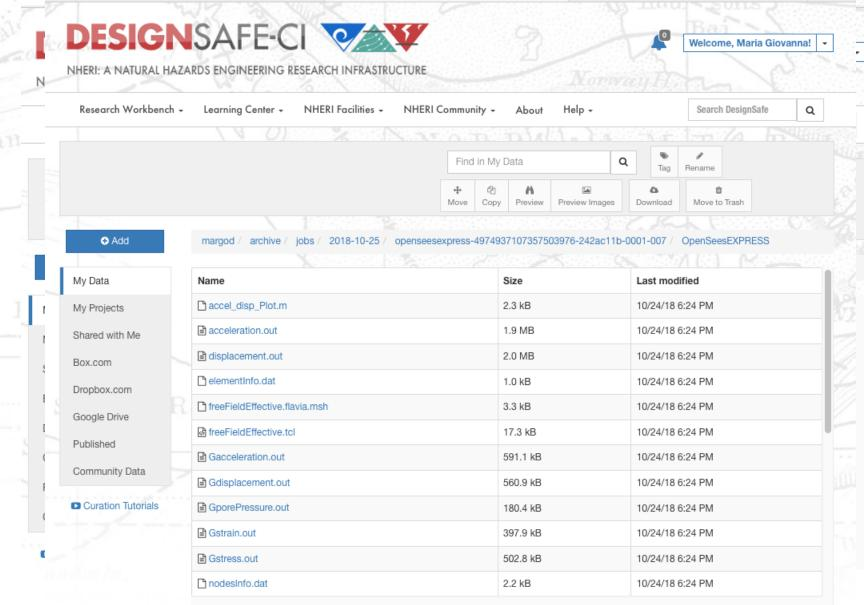
OpenSeesEXPRESS analysis: Check job result



OpenSeesEXPRESS analysis: Check job result



OpenSeesEXPRESS analysis: Check job result



Post-processing alternatives

- Work on the Cloud using the tools available on DesignSafe (Data Processing Tab):
 - Jupyter Notebook;
 - Matlab.
- Download all the output and post-process data locally.









Post-processing alternatives

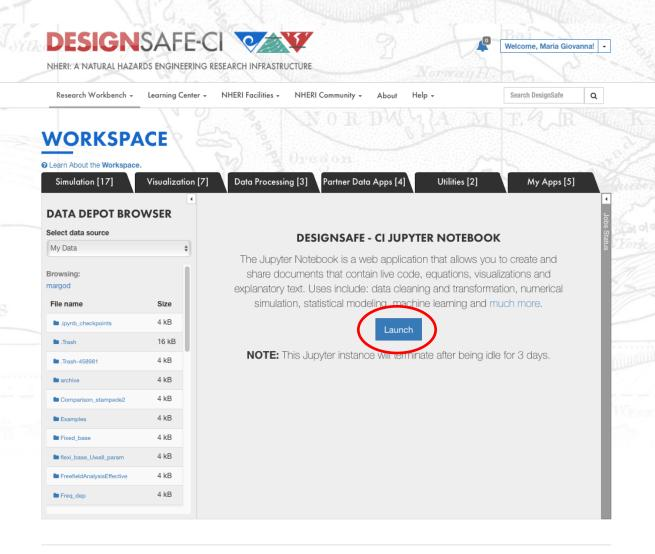
- Work on the Cloud using the tools available on DesignSafe (Data Processing Tab):
 - Jupyter Notebook;
 - Matlab.
- Download all the output and post-process data locally.















OpenSeesEXPRESS (Community Data/Workspace Applications Examples /

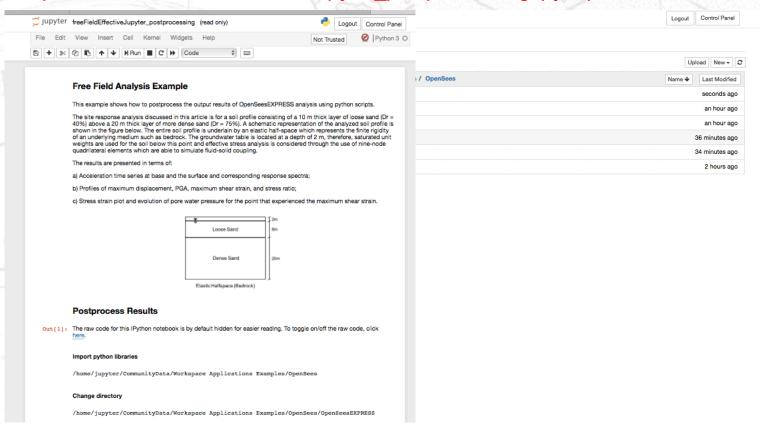
OpenSees/ freeFieldEffectiveJupyter_postprocessing.ipynb)





OpenSeesEXPRESS (Community Data/Workspace Applications Examples /

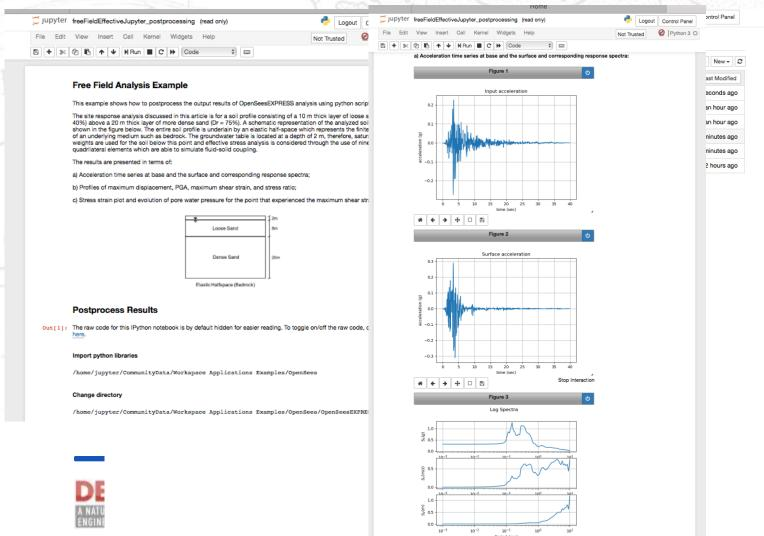
OpenSees/ freeFieldEffectiveJupyter_postprocessing.ipynb)





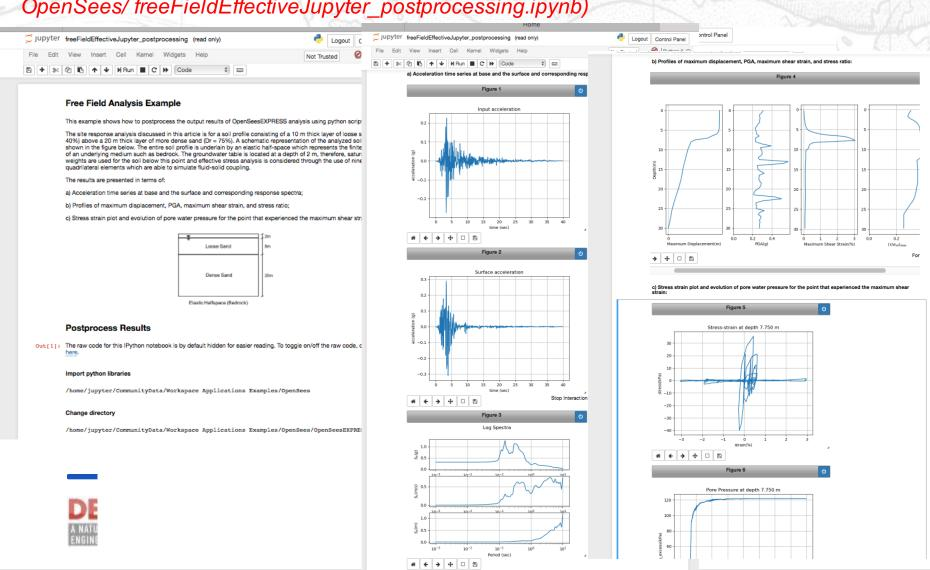
OpenSeesEXPRESS (Community Data/Workspace Applications Examples /

OpenSees/ freeFieldEffectiveJupyter_postprocessing.ipynb)



OpenSeesEXPRESS (Community Data/Workspace Applications Examples /

OpenSees/ freeFieldEffectiveJupyter postprocessing.ipynb)



Post-processing alternatives

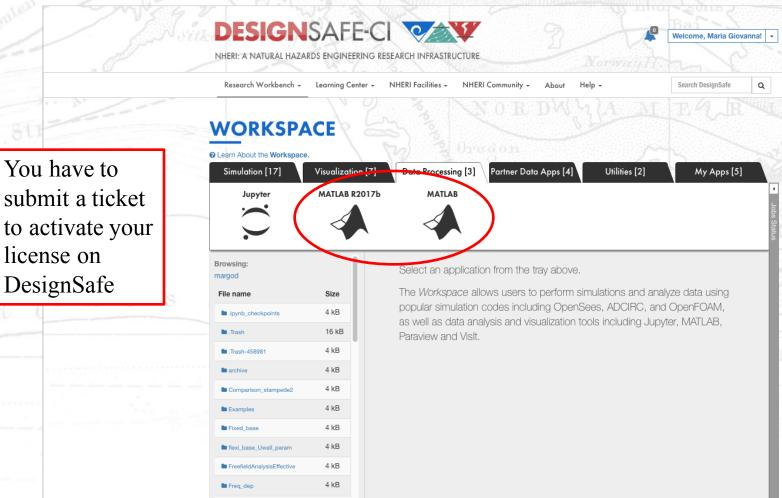
- Work on the Cloud using the tools available on DesignSafe (Data Processing Tab):
 - Jupyter Notebook;
 - Matlab.
- Download all the output and post-process data locally.



















MATLAB



Run an interactive Matlab 2016a session on a virtual machine. Work directly on your files rather than needing to copy them to and from Stampede.

Recommended for standard postprocessing analyses.

MATLAB R2017b



Run an interactive MATLAB 2017b session on Stampede2.

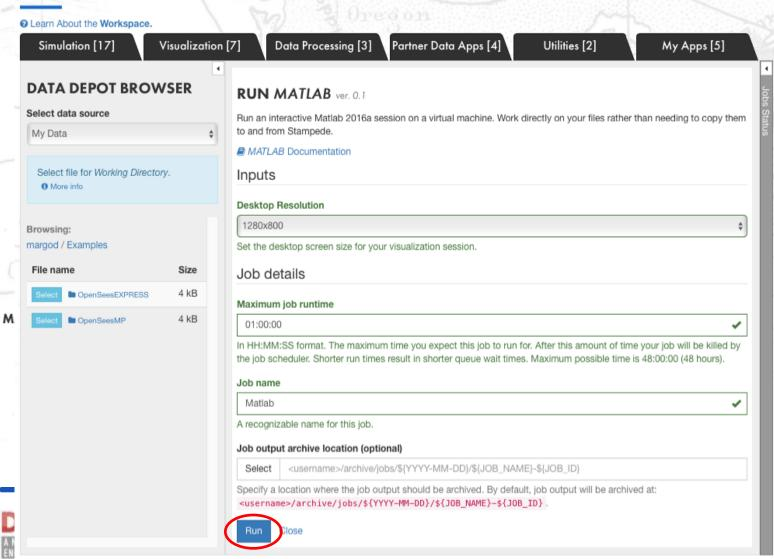






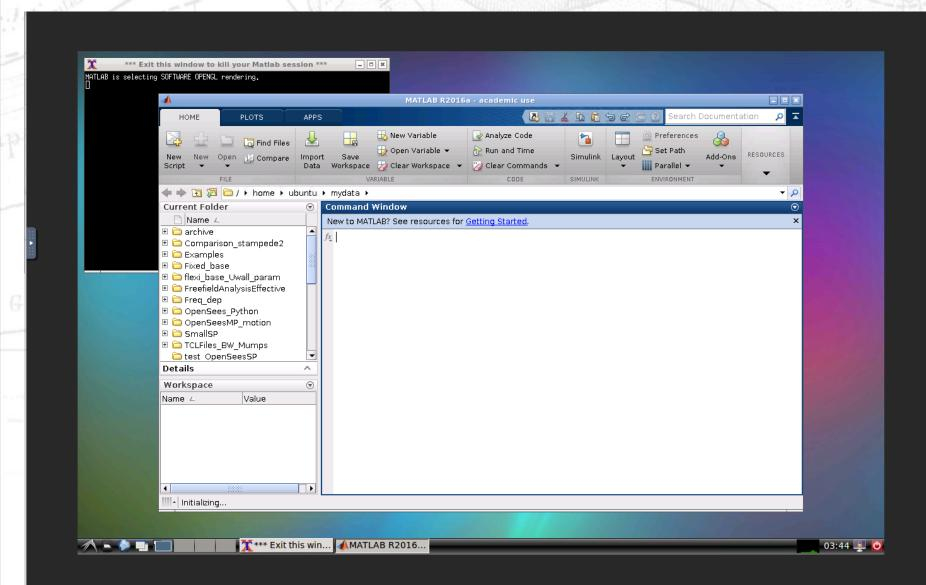


WORKSPACE



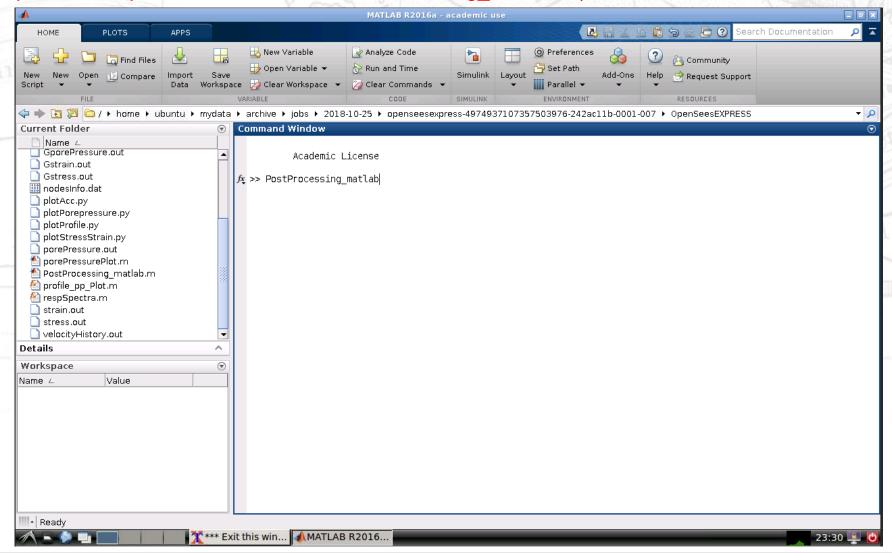
d for

alyses.



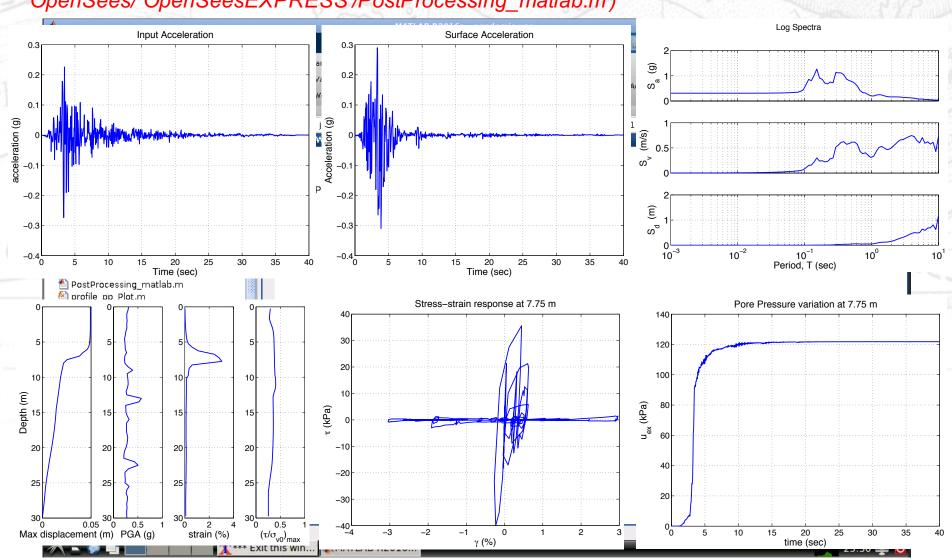
OpenSeesEXPRESS (Community Data/Workspace Applications Examples /

OpenSees/ OpenSeesEXPRESS /PostProcessing_matlab.m)



OpenSeesEXPRESS (Community Data/Workspace Applications Examples /

OpenSees/ OpenSeesEXPRESS /PostProcessing_matlab.m)



OpenSees & DesignSafe: OpenSeesEXPRESS

...Questions?

Maria Giovanna Durante, Ph.D. Postdoctoral Research Fellow University of Texas at Austin mgdurante@utexas.edu







